esi





Single fixed + fixed monitor arm

# KataEX1-FF

### Single fixed + fixed monitor arm



tension adjustment



grommet mount



connection sleeve



integrated tool storage



desk clamp

#### Product specs

- · Manual height adjustment
- Recommended for worksurfaces 36.0" deep or less
- 31.7" arm extension
- 7.1" arm retraction
- +90°/-45° monitor tilt
- ±90° VESA rotation
- Up to 20.0 lb. weight capacity
- 16.0" pole height (includes base)
- VESA 75mm/100mm quick release
- 180° lock-out feature
- · Specify a grommet mount or a desk clamp mount
- · Tension adjustment indicator for precision installation
- · Each connection sleeve can accommodate up to three monitors depending on the configuration
- · Partially assembled for quick installation
- · Integrated cord management
- Integrated tool holder
- Meets or exceeds ANSI/BIFMA x5.5 guidelines
- Designed for ESI by Roger Webb Associates of London
- Warranty: 15 yr.

#### Model #

$\bigcirc$	KATAEX1-DC-FF-SLV
------------	-------------------

- KATAEX1-DC-FF-BLK
- ◯ KATAEX1-DC-FF-WHT
- KATAEX1-GM-FF-SLV
- KATAEX1-GM-FF-BLK
- KATAEX1-GM-FF-WHT

#### KataEX monitor arm key

DC - Desk clamp

Available mounting options

- F Fixed monitor arm M - Motion monitor arm

- GM Grommet mount
- S Slider mount

#### KataEX for every need

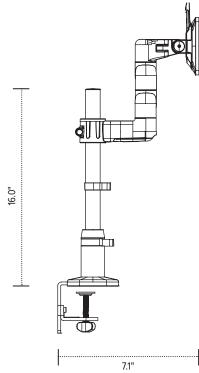
- As workstation needs change, so can the KataEX configurations. Additional components sold separately
- Benching system mount(s) available

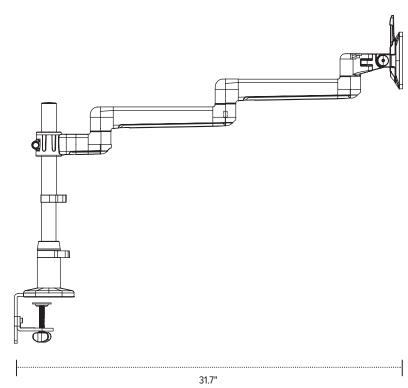
Call our Customer Service Department for compatibility and pricing for custom configurations.



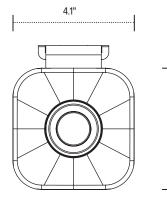
## KataEX1-FF

Single fixed + fixed monitor arm

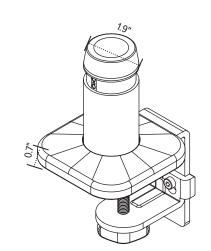




Base

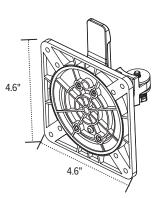


4.1"



Base

VESA plate



VESA mount Profile view

